An initiative of the PHO & The Recycle Project, IIT Bombay

Important note

What to do


What not to do


Why should you do this

## DAILY DOOR STEP COLLECTION



Include only organic waste for composting.

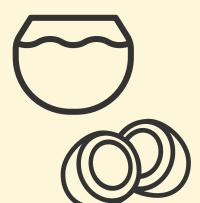






- Cooked food & tea leftovers.
- Bones & meat left overs.
- Egg shells (Crushed).
- Flowers & leaves.

You can even compost at home & start an organic vegetable farming. Contact PHO for training and help to set up.



Give coconut shells separately.

- DON'T add any "wet" plastic - Clean & dry these and add them to Recyclables.
- We can use these to make organic fertilizers, which will be made available to the residents for free.

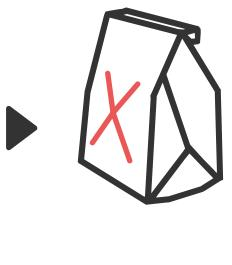


# 2 BURNABLE WASTE

To be given separately wrapped in cover, paper or brown bag, with an X marked in red.








### **SANITARY WASTE**

- Menstrual waste (regular pads, tampons, biodegradable pads), diapers, condoms, etc.
- Used cotton, gauze, bandages with blood, used tissues, etc.
- ON'T include bio-hazard waste here, check Category 6.



### **OTHER WASTE**

- Dirty plastic, paper & rags that CANNOT be cleaned.
- Compostable bio-plastics

**Used tissues** with food and oil.

 No one else (human or animals) should have to touch our bodily waste. It's a health hazard and disrespectful to other fellow human beings to leave your sanitary waste unmarked or to send it to landfill.

## 3 LANDFILL WASTE

- Home cleaning dust, hair, finger nail cuttings & lint.
- Ceramics

- This should be the last resort. Adding anything to landfill will pollute the environment. We should aim to become a zero waste community.
- DON'T add anything that can be recycled, all such items should be cleaned and recycled.

### **BI-WEEKLY COLLECTION**

**PLASTICS** 

styrofoam.

RECYCLABLE WASTE

before recycling.

PAPER & CARDBOARD

notebooks, cartons,

PRESSURIZED CANS

Spray cans, aerosol cans

(deodorants, insecticides,

cans MUST be empty. DO

room freshener, etc). All

NOT puncture them.

Cans, bottles, toys and

ON'T add any item that is dirty. Such items should be

**DON'T** add ceramic items of any kind, add them to landfill.

**DON'T** add any items with electronic parts, add those to

added to landfill waste or burnable waste.

any metal items.

e-waste.

**METAL** 

News paper, loose papers,

Clean & dry pizza boxes.

cardboard and tetra packs.

All items must be clean and dry. Clean all food and contents
















# 5 E-WASTE



- Used batteries (cells)
- Tube lights & bulbs (if broken, wrap in paper and label it "BROKEN").
- Laptops, tablets, mobile phones, kitchen and home appliances.
- Electronic gadgets, wires, electronic toys, etc.

Try to repair, share and use for as long as possible.












- Old clothes (MUST be washed and cleaned).
- Any footwear.
- Wooden, leather and rubber items.
- Furniture, mattress, pillows and large fabrics.
- Large electronic appliances
- Any bulky garbage.
- Cycle, pram and stroller.





# 6 BIO HAZARD

////

**BROKEN** 

**GLASS** 

(35)

Glass bottles, jars and

Broken glass must be paper bag and labelled "BROKEN".





PET bottles, hard plastics,

soft plastics, wrappers,

Multi-layered plastics

(MLP), thermocol and

Toys (Electronic parts

MUST be removed and

added to electrical waste).

containers.

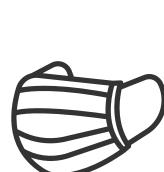
wrapped in thick plastic/




- Syringes, IV fluid bags and medicine vials.
- Thermometers, razor blades, glucometer and syringe needles.
- Face masks and PPE.

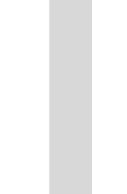


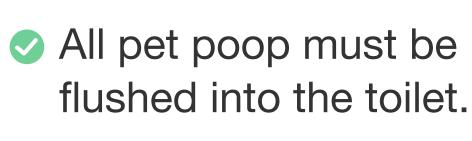
For daily pickup, contact PHO.











8) PET WASTE

Visit website for more details.

## REDUCE and REUSE as much as you can. If that is not possible, then segregate and RECYCLE.